

# Styrene Monomer Purification with MellapakPlus: Some Case Studies

Felix Moser (speaker) and Mauro Damiani

# Sulzer Chemtech Ltd., Winterthur, Switzerland

Meeting of the Technical Committees "Thermal Separation" of the GVC together with the Working Party on "Distillation, Absorption and Extraction" on 5. and 6. April, 2001, Bamberg, Germany





#### Introduction

# MellapakPlus: a short history

- Background
- Geometry
- Performance

# • 1. case: revamp of an EB/SM splitter with typical 6 bed design

- Original configuration
- Main operating data with original and two new designs
- Maldistribution analysis
- 2. case: revamp of an EB/SM splitter from 4 to 5 bed design
  - Original and new configuration
  - Operating data comparison

# Conclusions



# Current situation in styrene monomer distillation with structured packings

- structured sheet metal packings have been in commercial use since mid 70's
- ever growing area of application due to high separation performance and low pressure drop
- more than 10'000 column with structured packings delivered by Sulzer Chemtech, of which some 100 columns for styrene monomer distillation
- current design philosophy for ethylbenzene/styrene (EB/SM) splitters relies upon structured packings, notably Mellapak 250.Y; most formerly trayed columns have been converted to structured packings



#### Main drivers for the use of structured packings

- prevention of polymer formation because of reduced pressure drop, leading to low bottom temperatures
- suppression of polymer formation and reduction of inhibitor consumption because of reduced mean residence time and smaller residence time distribution
- increase in capacity
- increase in yield and purity, above all ethylbenzene (EB) content in styrene monomer (SM), because of high number of separation stages

# These are also the drivers for the use of new generation structured packings, namely MellapakPlus.



#### Background

- Research has revealed that flooding in Mellapak starts where two layers of packings touch, long before the bulk of the packing reaches its capacity limit.
  Flooding then spreads upwards, into the bulk of each element. Reasons:
  - increased pressure drop due to sudden change in flow direction
  - increased liquid film thickness at lower sheet end.



Geometry: Mellapak .....



- The flow channels of MellapakPlus guarantee a smooth and steady change in the direction of gas flow and decrease gas velocity at the intersection between two packing elements;
- therefore flooding at this intersection is greatly suppressed.



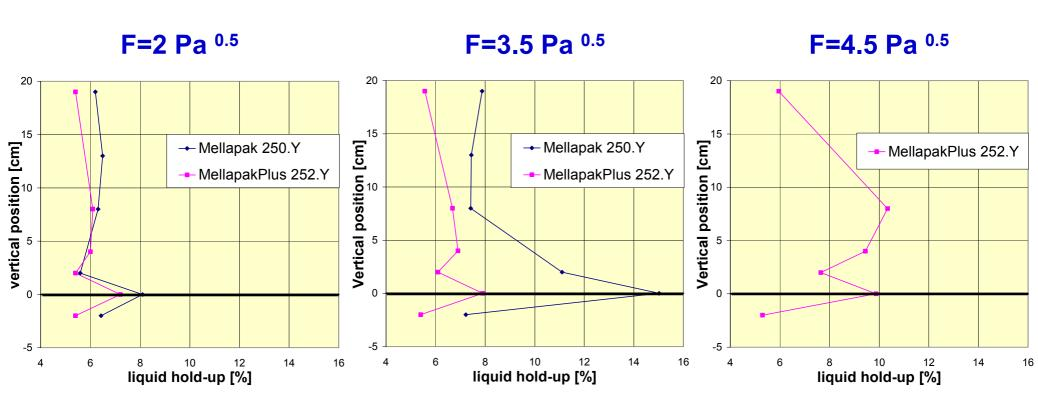
... and MellapakPlus



# **Vertical liquid hold-up profiles**

Column diameter: 1m

Test mixture: air/water, specific liquid load L =  $16m^3/m^2h$ measurements by  $\gamma$ -ray scanning



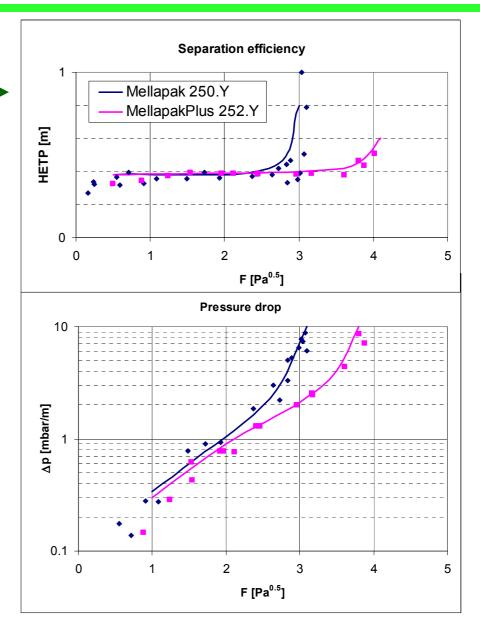


MellapakPlus 252.Y —

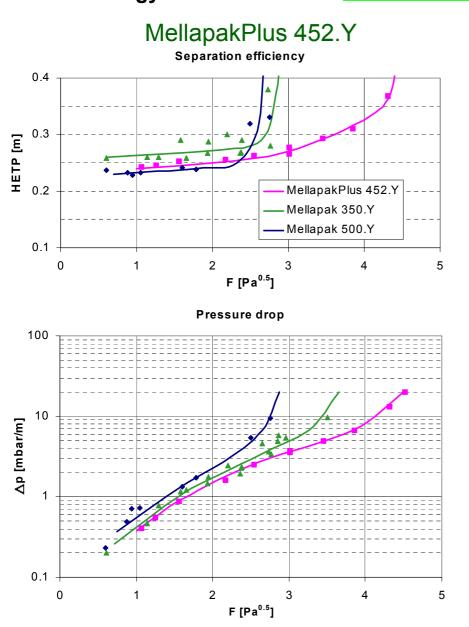
# **MellapakPlus Performance**

Column diameter: 1m Test mixture: chlorobenzene/ethylbenzene 100 mbar top pressure total reflux conditions

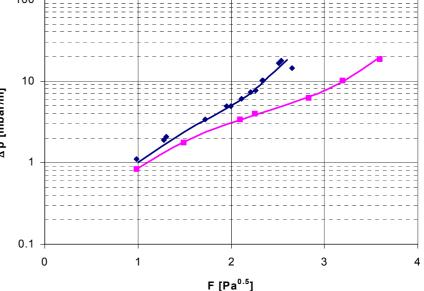
Types considered: MellapakPlus 252.Y MellapakPlus 452.Y MellapakPlus 752.Y







#### MellapakPlus 752.Y Separation efficiency 0.4 Mellapak 750.Y MellapakPlus 752.Y 0.3 HETP [m] 0.2 0.1 3 0 1 2 F [Pa<sup>0.5</sup>] Pressure drop 100 10 ∆p [mbar/m]





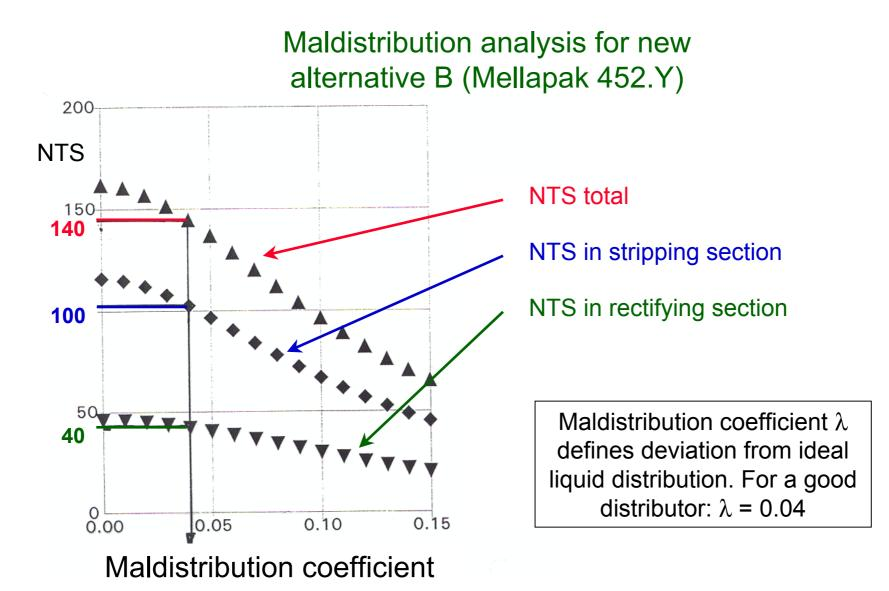
# 1. case: revamp of an EB/SM splitter with typical 6 bed design

Technology

Operating data			Actual M250.Y	Option A M252.Y	Option B1 M452.Y	Option B2 M452.Y
SM Capacity		[to/year]	198'000	277'500	265'000	295'000
Capacity increase		[%]		40	33	49
SM Тор		[wt %]	1.55	1.55	1.0	1.55
EB Bottom		[ppm]	150	150	< 10	150
Pressure	Тор	[mbar]	106	106	106	106
	Bottom	[mbar]	146	173	215	215
Temperature Top		[°C]	68	68	68	68
	Bottom	[°C]	88	90	96	96
Internal reflux ratio		[-]	8.1	8.1	8.1	7.25
F-Factor range		[Pa <sup>0.5</sup> ]	1.7 – 2.2	2.5 – 3.1	2.3 –2.8	2.3 – 2.8
NTS	Тор		25	25	40	40
	Bottom		68	68	100	100



# 1. case: revamp of an EB/SM splitter with typical 6 bed design





# 2. case: revamp of an EB/SM splitter from 4 to 5 bed design

Operating data			Actual mixed	Option A1 M452.Y	Option A2 M452.Y
SM Capacity		[to/year]	120'000	121'500	139'000
SM Тор		[wt %]	4.15	0.5	2.0
EB Bottom		[ppm]	1'150	80	500
Pressure	Тор	[mbar]	100	100	100
	Bottom	[mbar]	200	190	190
Temperature Top		[°C]	67	67	67
	Bottom	[°C]	94	92	92
Condenser Duty		[MW]	9.08	8.82	8.64
Reboiler Duty		[MW]	8.79	8.53	8.32
F-Factor		[Pa <sup>0.5</sup> ]	2.2 – 3.3	2.1 – 3.2	2.1 – 3.2
NTS	Тор		28	31	31
	Bottom		35	57	57



- The presented cases show that MellapakPlus offers vast improvements in one of the key applications of structured packings, the purification of styrene monomer.
- The improvement can lay in a significant increase in capacity, in better purity, higher yield, energy savings, or any combination.
- Lower and more uniform hold-up in MellapakPlus anticipate reduced polymer formation.
- Columns revamped so far fully confirm these expectations.